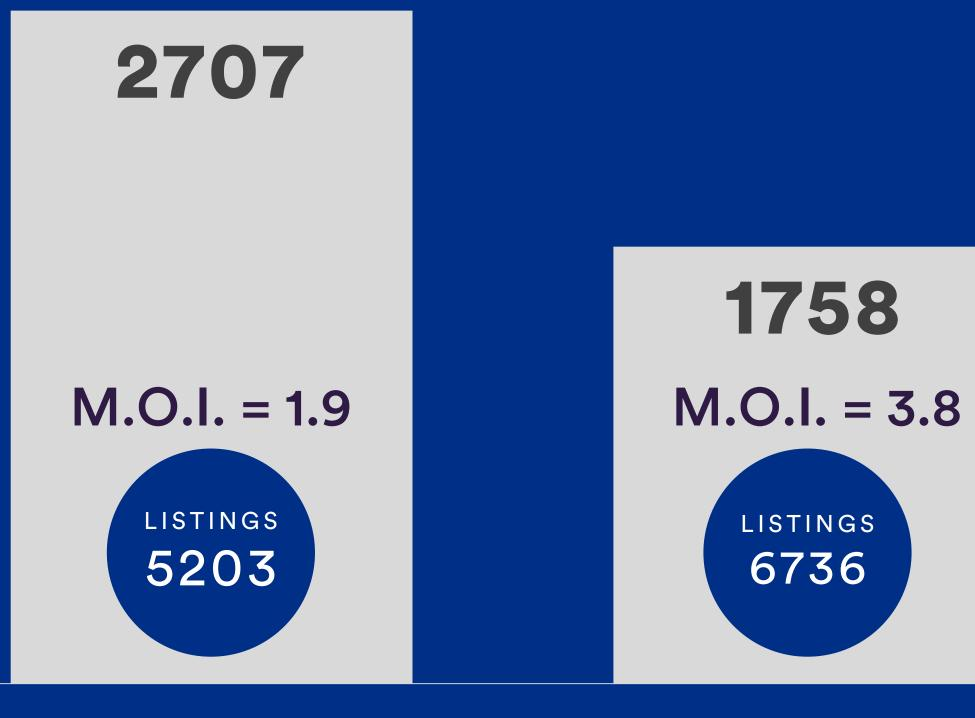
Disclaimer: Although this material has been compiled from sources believed to be reliable, Richard Robbins International Inc. cannot guarantee its accuracy or completeness. All opinions expressed and data provided herein are subject to change without notice. The information is provided solely for informational and educational purposes and is not intended to provide, and should not be construed as providing, individual financial, investment, tax, legal or accounting advice. Professional advisors should be consulted prior to acting on the basis of the information contained in this document. Richard Robbins International Inc. assumes no responsibility for errors or omissions in the content.

Fraser Valley Real Estate Board 2019

	Jan	Feb	Mar	Apr	May	%
Sales	784	982	1221	1383	1517	+9.7%
Active Listings	5995	6406	7011	7870	8506	+8.1%
M.O.I.	7.6	6.5	5.7	5.7	5.6	-1.5%
Average Price	\$663K	\$701K	\$725K	\$701K	\$727K	+3.7%

Sales and Listings Year Over Year – May 2019




2018





https://www.fvreb.bc.ca/stats/





Average Sale Price Year Over Year – May 2019



2017





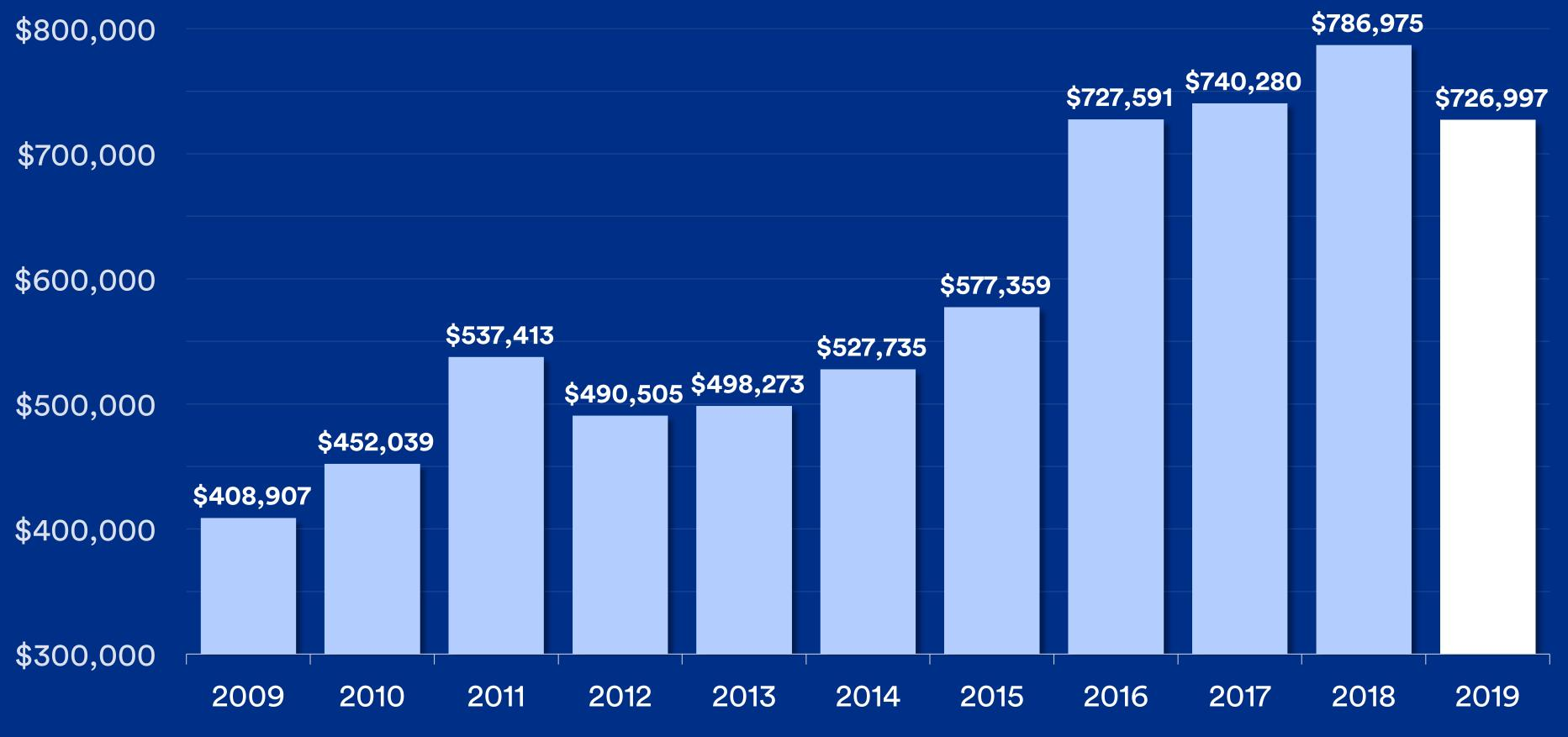
https://www.fvreb.bc.ca/stats/







Fraser Valley Real Estate Board 2019 Average Price Historical - May



221

https://www.fvreb.bc.ca/stats/